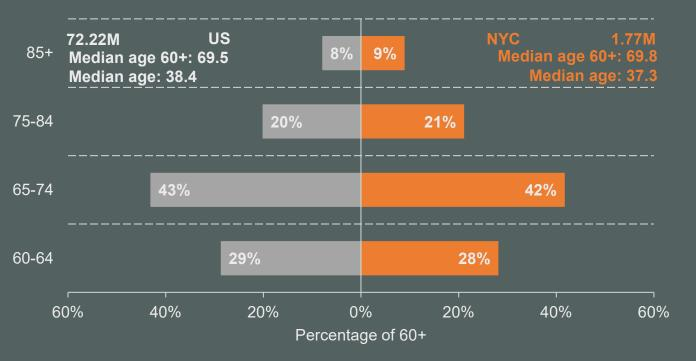
1.77 million Older New Yorkers (60+)

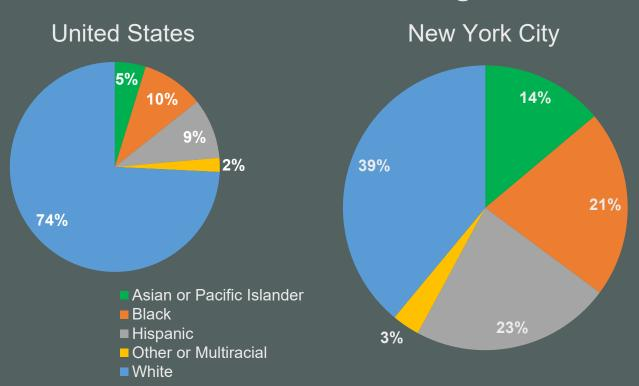


1 in 5 New Yorkers

Similar age breakdown among older adults in the US and NYC



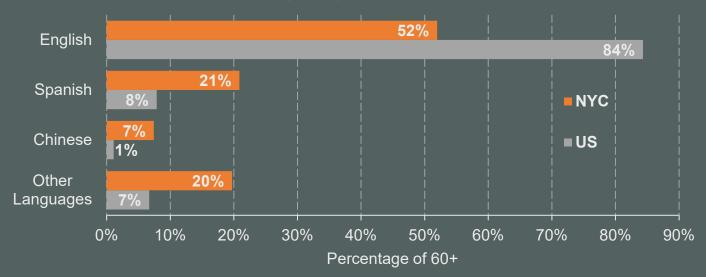
NYC's older adults are more diverse than the national average



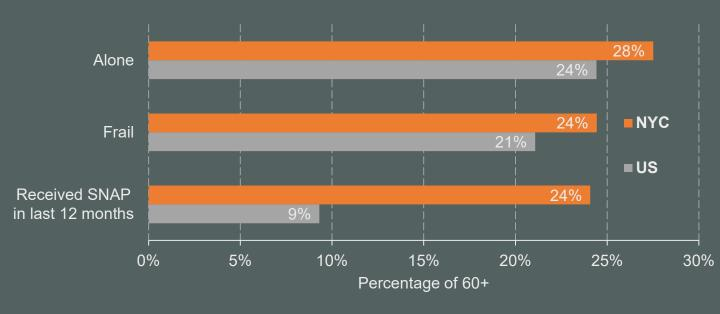


Almost 50% of older New Yorkers speak languages other than English at home, and 30% are limited English speakers

Primary Language Spoken at Home

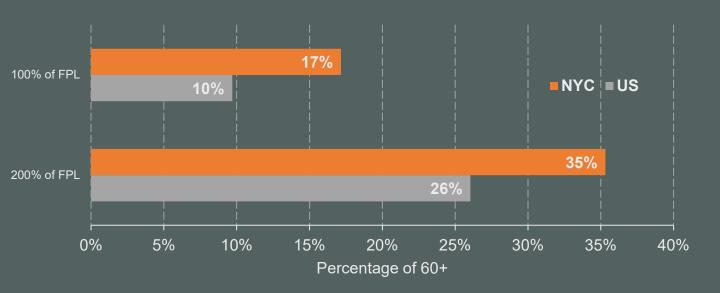


NYC older adults are also more likely to live alone, with frailty, and receive SNAP benefits than US older adults.

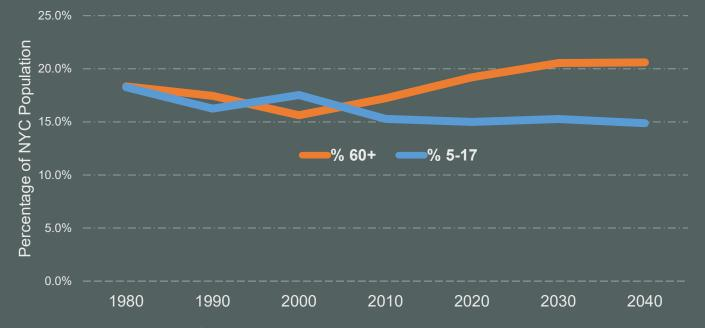




NYC older adults are more likely to live below the poverty line than US older adults



By 2010, Older Adults surpassed school age children as a percentage of the population in New York City ...



New York City Population Projections by Age/Sex & Borough, 2010-2040 NYC Department of City Planning 2013 US Census Bureau Decennial Censuses 1980, 1990, 2000

... with the percentage continuing to grow as all baby boomers turn 60 by January 2025.

